SmartView™ WEB EMS



NEW

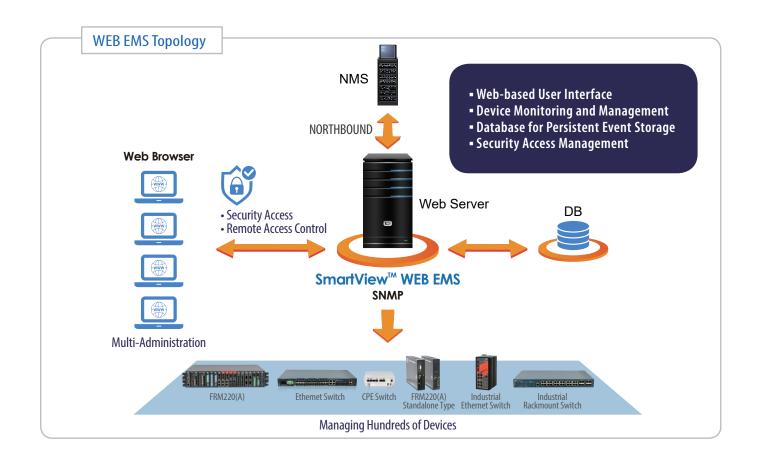
- >> Web-based User Interface
- » Remote Access and Centralized Device Management
- >> Real-time visual representations & processing of alarms
- >> Long term event storage (up to 1 year)



CTC Union's SmartViewTM WEB EMS (Element Management System) is a comprehensive device management solution that monitors performance, enables remote configuration and provisioning and provides fault notification status for CTC Union network devices. SmartviewTM Web EMS uses the Database Server for long term storage along with Web Server to provide a Web based management experience for device administrators. By utilizing a Web based platform, administrators are free to use their favorite Web browser on personal computers or on mobile devices anywhere. All devices under SmartviewTM Web EMS management are accessed via the Simple Network Management Protocol or SNMP, as they are constantly polled and monitored for alarm traps. A single SmartviewTM Web EMS server is capable of managing hundreds of devices.

Features

- Main Functions (FCAPS): Fault Management, Configuration Management, Accounting Management, Performance Management, Security Management
- Remote access control for efficient configuration
- Network element performance monitoring
- Alarm event and notification
- Auto discovery and device viewer
- Allow multiple concurrent operating users



Management Software

1

SmartView™ WEB EMS Server

The server handles connection with the network devices using SNMP protocol, and is responsible for HTTP requests from management clients. Smartview[™] Web EMS Server collects the information data from specific SNMP agents, stores the information into a persistent database and sends commands to control network elements.

Microsoft SQL Server Database

SQL Server is the place where SmartviewTM Web EMS stores collected data, such as alarms, traps and user actions, for long term retrieval. SmartviewTM Web EMS supports the free Microsoft SQL Server Express Edition for data storage.

Multi-Administrators

Management clients use web browser to monitor and control the devices at far end. Multiple operating connections are allowed, up to the limit of hardware and network.

Features at a Glance

■ Fault Management

Alarm Detection

SmartView™ WEB EMS continuously polls all network devices under its management and will visually display all alarm conditions found. Alarms will be categorized as Major, Minor or Warning, depending on severity and be cleared when alarm condition recovered.

Alarm Selection

Alarm events of network element are configurable. All alarm events are warned by default, but they can be manually disabled to ignore warning messages.

Alarm Notification

SmartView™ WEB EMS is capable of sending emails to selected administrators when critical alarms occur. Prompt notification of system problems aid in getting problems in the network devices fixed in the shortest time possible.

Trap Collection

When an SNMP agent experiences an abnormal condition, it will send a SNMP trap message to SmartView™ WEB EMS which then receives the message, and records it in the database.

Network Topology

Network elements and connections are monitored and displayed in network topology. Elements in color indicate some alarm condition is present. The screen may be zoomed in or out and a search function may be used to quickly find a device.

■ Configuration Management

Network Element Configuration

SmartView™ WEB EMS is able to provide a single point of configuration for the device elements. Most settings only require mouse clicks and by using a tab format, most scrolling is eliminated. Current settings and status are displayed along with hardware and firmware versions for each element.

Firmware Upgrade

SmartView™ WEB EMS is able to upgrade firmware for a device. The upgrade status is displayed during upgrade process.

Configuration Backup

SmartViewTMM WEB EMS is able to backup configuration for a device. Backup configuration can be used to restore the settings to a device.

Network Element Discovery

SmartViewTM WEB EMS has a tool for automatically discovering SNMP agents on the network. Simply enter an IP address range and the discovery program will ping every IP address looking for SNMP agents. Once discovered, the agents can be selected and brought into the polling.

■ Accounting Management

Network Inventory

SmartViewTM WEB EMS is able of accounting the number of network elements and line cards. Firmware version, MAC address and factory programmed serial number are displayed for each element.

Management Software

1

■ Performance Management

Performance Monitor

SmartView[™] Web EMS is able to monitor device performance parameters through polling of specific OIDs. Graphs of performance information (for example hardware parameters such as fan speed, temperature, optical Tx/Rx power) can be generated on an X Y axis showing different trend data.

■ Security Management

User Privilege

The administrator can add necessary user logins with specific privileges, from Administrator to Operator and lastly to normal user.

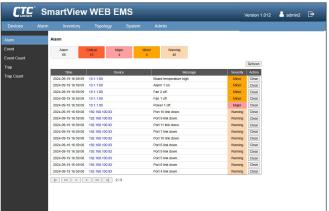
User Role

A user role is a group and defines privileges for users to perform management tasks. The access to network elements is also restricted by user role.

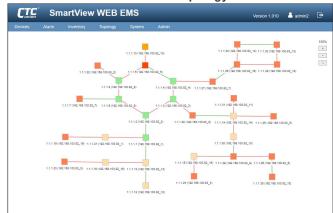
User Activity

Provides viewing and clearing of the user login and configuration action logs.

Alarm Detection



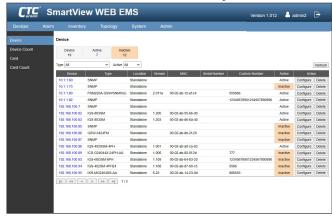
Network Topology



Network Element Configuration



Network Inventory



System Requirements

Operating System:

Hardware:

Windows Server 2016, Win 10 Pro 64bit.

Intel Core I5 or Xeon E5 2.4GHz 4 cores Processors, 8GB RAM, 100GB HD

Ordering Information Model Name Description SVW1-AGT-50 SmartView™ WEB EMS management software with 50 nodes SVW1-AGT-100 SmartView™ WEB EMS management software with 100 nodes SVW1-AGT-200 SmartView™ WEB EMS management software with 200 nodes SVW1-AGT-500 SmartView™ WEB EMS management software with 500 nodes